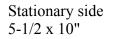

TREE SWALLOW BIRDHOUSE




Swinging side 5-1/2 x 11"


Front — $7-1/4 \ge 10^{\circ}$ 1-1/2" hole, centered 7-1/2" from bottom edge

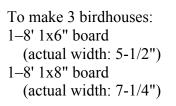
Back 7-1/4 x 11-3/4"







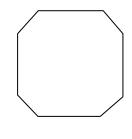




Swinging side is for clean-out. Be sure not to block vent. 5d galv. box nails work well.

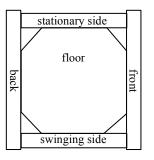
swinging side

Floor (cut corners off for ventilation) 5-1/2 x 5-1/2"



FRONT VIEW





SIDE VIEW

